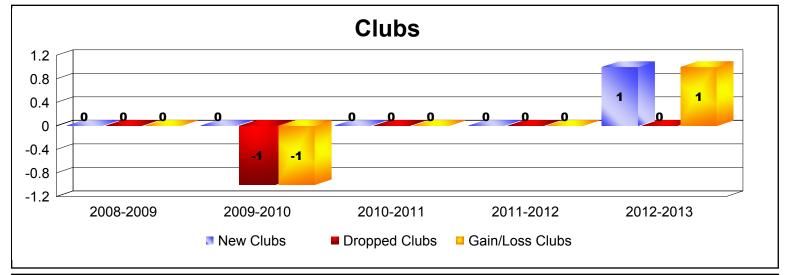
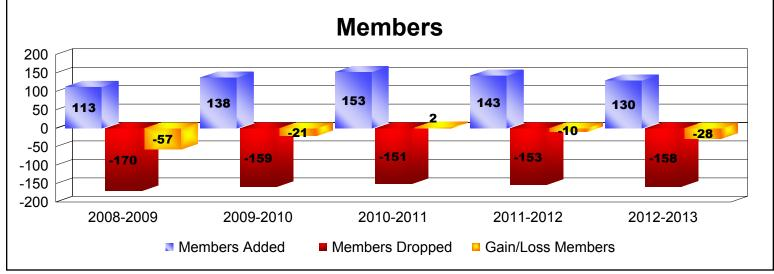
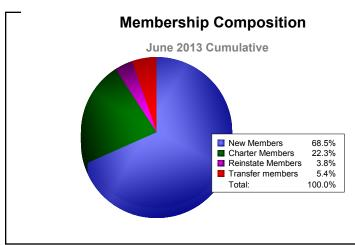
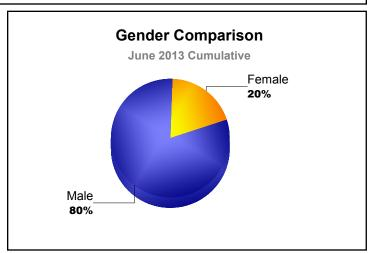
District 5M 1 As of June 2013 Cumulative

Year	New Clubs	Dropped Clubs	Gain/ Loss Clubs	New Members	Charter Members	Reinstate Members	Transfer Members	Total Member Added	Total Members Dropped	Gain/ Loss Members
2008-2009	0	0	0	108	0	3	2	113	-170	-57
2009-2010	0	-1	-1	119	0	6	13	138	-159	-21
2010-2011	0	0	0	136	0	10	7	153	-151	2
2011-2012	0	0	0	130	0	8	5	143	-153	-10
2012-2013	1	0	1	89	29	5	7	130	-158	-28
Average	0	0	0	116	6	6	7	135	-158	-23









MBR0065 Page 1 of 1 9/12/2013 11:21:11AM